
FANUC Robot CRX series



CRX-5iA CRX-10iA CRX-10iA/L CRX-20iA/L CRX-25iA

Safety

Contact Stop
 Safely stops with only a light contact with humans



Safety certified to ISO 10218-1 (Including ISO/TS15066)

Ease of Use

Manual Guided Teach
 Intuitive and responsive manual guided teach





Many intelligent functions
 Latest intelligent functions, such as built-in vision and force sensors, are available

Ease of Use

Plugin peripheral devices

- · CRX Plugin compatible devices are listed on the FANUC web site with links to the device suppliers web site.
- The device suppliers can provide their custom menu and custom icons as plugin software.

Timeline







Custom menu

Custom icons

Tablet TP

New Tablet TP Interface



Easy operation focusing on simple functions

*i*Pendant Interface



Full specifications

Icon based programming

New intuitive touch panel user interface



 Drag & drop icons to the timeline to teach



- Touch icons in the timeline to show details
- Modify parameters for commands

High Reliability

Lifetime Maintenance



- FANUC keeps providing services as long as the customers contine to use our products.
- FANUC stores sufficient spare parts of even discontinued products.

Service First



 Service and support network all over the world

Maintenance-Free (for 8 years)

· Motors, reducers, sensors, cables, grease, etc.

Lightweight Mechanical Unit

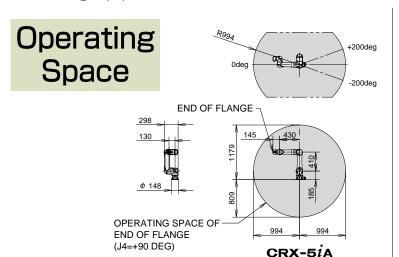
· Easy and safe installation

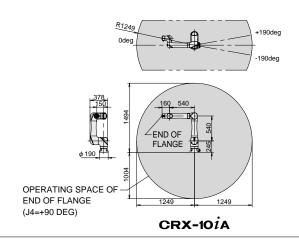
· Lifting and Installation by two people without requiring lifting equipment (CRX-25iA is not included)

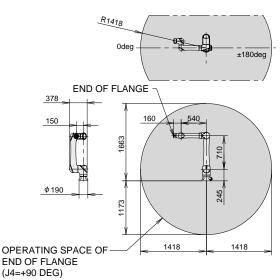


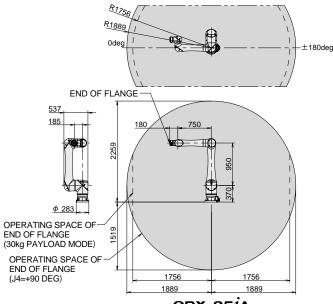












 $CRX-10iA/L\cdot CRX-20iA/L$

Model		ODV 51A	ODY 401A	ODY 401A/I	CDV 001A/I	ODY OF 1A
		CRX-51A				
Type		6 axes (J1, J2, J3, J4, J5, J6)				
Reach		994 mm	1249 mm	1418 mm	1418 mm	1889 mm (1756mm Note 7)
Installation (Note 1)		Floor, Upside-down, Angle mount				
Maximum speed (Note 2、3)	Colaborative mode	1000 mm/s	1000 mm/s		1000 mm/s	1000 mm/s
	High speed mode	2000 mm/s	2000 mm/s		1000 mm/s	2000 mm/s
Max. load capacity at wrist		5 kg	10 kg		20 kg	25 kg (30kg Note 7)
Allowable load moment at wrist	J4 axis	19.0 Nm	34.8 Nm		70.0 Nm	100.0 Nm (115.0 Nm Note 8)
	J5 axis	15.4 Nm	26.0 Nm		64.0 Nm	85.0 Nm
	J6 axis	6.7 Nm	11.0 Nm		30.0 Nm	32.0 Nm
Allowable load inertia at wrist	J4 axis	0.77 kg·m²	1.28 kg⋅m²		4.00 kg·m ²	4.70 kg·m ²
	J5 axis	0.50 kg·m ²	0.90 kg·m²		4.00 kg·m ²	4.00 kg⋅m²
	J6 axis	0.10 kg·m²	0.30 kg·m²		2.00 kg·m ²	2.00 kg·m ²
Repeartability (Note 4)		±0.03 mm	±0.04 mm		±0.04 mm	±0.05 mm
Mass (Note 5)		25 kg	40 kg		41 kg	135 kg
Noise (Note 6)		70 dB or less				
Degree of protection		IP67				
Installation environment		Ambient temperature : 0 to 45°C Ambient humidity : Normally 75%RH or less (No condensation allowed) : Short term (Within one month) 95%RH or less (No condensation allowed) Vibration acceleration : 4.9m/s² (0.5G) or less				
Matching controller R-30 <i>i</i> B Mini Plus	Rated Volltage	AC 100-120V, AC200-240V Single phase +10% -15%, 50/60Hz				
	Input power source capacity	1.5 kVA				
	Mass of controller	20 kg 22				22 kg
	Dimensions (WxDxH)	410×277×370 mm				
	Degree of protection	IP54				

Note 1) Angle mount needs motion range restriction according to with the payload. (CRX-51A)

Note 2) During short distance motions, the axis speed may not reach the maximum value stated. Note 3) It is necessary to set a motion speed according to risk assessment of system. Note 4) Compliant with ISO9283.

Note 5) Without controller.

Note 6) This value is equivalent continuous A-weighted sound pressure level, which applied with ISO11201(EN31201). This vakue is messured with the following conditions.

- Maximum load and speed

Operationg mode is AUTO

Note 7) The operating space is restricted when 30kg payload mode is selected. (CRX-25/A) Note 8) J4-axis allowable load moment when 30kg payload mode is selected. (CRX-25/A)

Food Grade Variant

· Food grade variant is supported for all models.



CRX-10iA/L CRX-5iA CRX-20iA/L CRX-10iA CRX-25iA

FANUC WEB Site

FANUC WEB Site Home



CRX

Peripheral Devices for Plugin



Application Examples



YouTube



FANUC CORPORATION

- Headquarters 3580, Shibokusa, Oshino-mura, Minamitsuru-gun Yamanashi, 401-0597, JAPAN Phone: (+81)555-84-5555 https://www.fanuc.co.jp/ Overseas Affiliated Companies https://www.fanucamerica.com/ https://www.fanuc.eu/ https://www.shanghai-fanuc.com.cn/
- Overseas Affiliated Companies
 FANUC America Corporation
 FANUC Europe Corporation, S.A.
 SHANGHAI-FANUC ROBOTICS CO., LTD.
 KOREA FANUC CORPORATION
 TAIWAN FANUC CORPORATION
 FANUC INDIA PRIVATE LIMITED
 FANUC SINGAPORE PTE. LTD.
 FANUC THAI LIMITED
 FANUC MECHATRONICS (MALAYSIA) SDN. BHD.
 PT. FANUC INDONESIA
 FANUC OCEANIA PTY, LIMITED
 FANUC OCEANIA PTY, LIMITED
 FANUC OCEANIA PTY, LIMITED
 FANUC SOLITH AFRICA (PROPRIETARY) LIMITED Phone: (+1)248-377-7000 Phone: (+352)727777-1 Phone: (+86)21-5032-7700 Phone: (+88)21-5032-7700 Phone: (+88)4-2359-0522 Phone: (+68)4-2359-0522 Phone: (+65)6567-8566 Phone: (+66)2714-6111 Phone: (+66)3-3082-1222 Phone: (+66)21-4584-7285 Phone: (+61)2-8822-4600 Phone: (+62)711-392-3610 https://www.fkc.co.kr/ https://www.fanuctaiwan.com.tw/ https://www.fanucindia.com/ https://www.fanuc.com/fsp/ https://www.fanuc.com/fth/ https://www.fanuc.com/fmm/ https://www.fanuc.com/fin/ https://www.fanucoceania.com.au/
- FANUC SOUTH AFRICA (PROPRIETARY) LIMITED Phone: (+27)11-392-3610 https://fanuc.co.za/
- All specifications are subject to change without notice.
- No part of this catalog may be reproduced in any form.
 The products in this catalog are controlled based on Japan's "Foreign Exchange and Foreign Trade Law". The export from Japan may be subject to an export license by the government of Japan. Further, re-export to another country may be subject to the license of the government of the country from where the product is re-exported. Furthermore, the product may also be controlled by re-export regulations of the United States government. Should you wish to export or re-export these products, please contact FANUC for advice.

© FANUC CORPORATION, 2022

RCRALL(E)-04, 2023.11, Printed in Japan